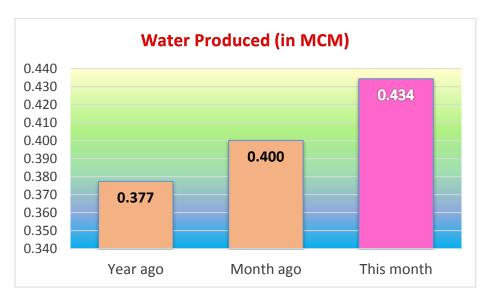
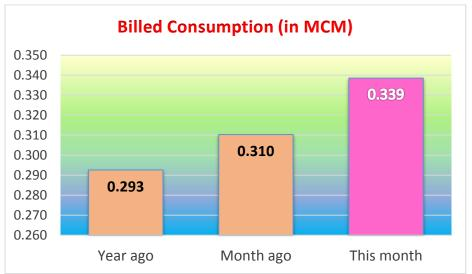
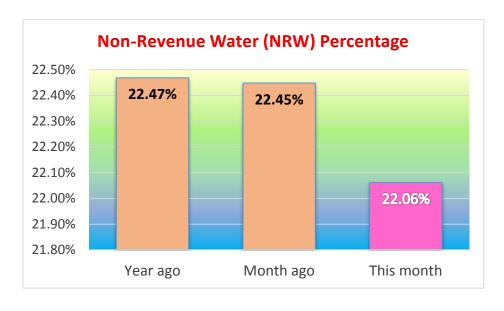
# **Digos Water District**Water Statistics (April 2015)







## OPERATING HIGHLIGHTS

#### **Water Produced**

Water produced this month is 0.434 million m³, up by 7.83% from last month's 0.400 million m³. This is also way higher at 13.13% from the same month last year at 0.377 million m³.

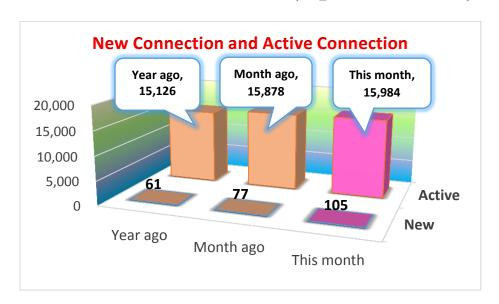
### **Billed Consumption**

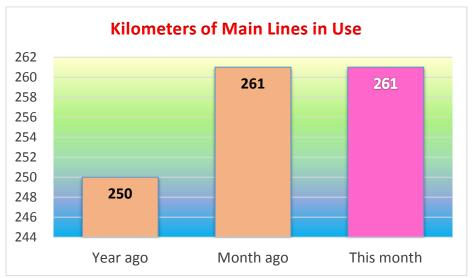
Billed consumption this month is 8.55% higher with 0.339 million m³ from the previous month's 0.310 million m³. It is also higher by 13.57% from the same month last year at 0.293 million m³.

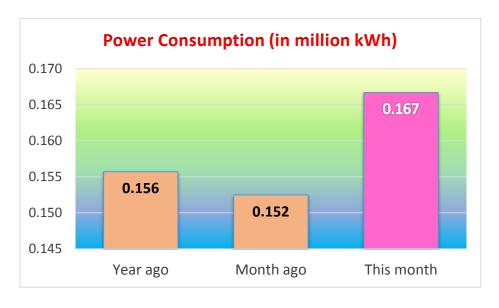
### **Non-Revenue Water (NRW)**

NRW this month at 22.06% is lower by 0.39 percentage points from last month's 22.45%. This month's NRW is also lower by 0.41 percentage points compared to the NRW of the same month a year ago with 22.47%.

# **Digos Water District**Water Statistics (April 2015)







## OTHER KEY HIGHLIGHTS

### **No. of Service Connections**

105 new service connections were installed this month up by 26.67% from last month's 77. This is likewise high at 41.90% from the same month last year with only 61.

Active connection this month with 15,984 is 0.66% higher than last month's 15,878 and 5.37% higher than the same month last year with 15,126.

### **Main lines in Use**

The same length of main lines are utilized this month at 261 kms. This is 11 kms. more than the same month last year with 250 kms. main lines in use.

#### **Power Consumption**

Power consumption of all DWD facilities this month reached 0.167 million kWh, higher by 8.98% from last month's 0.152 million kWh. This statistic is also higher at 6.59% from the same month last year with 0.156 million kWh consumption.

\*Data Source: Approved Financial Statement – April 2015

### **Digos Water District (DWD)**

### **Employee Profile**

