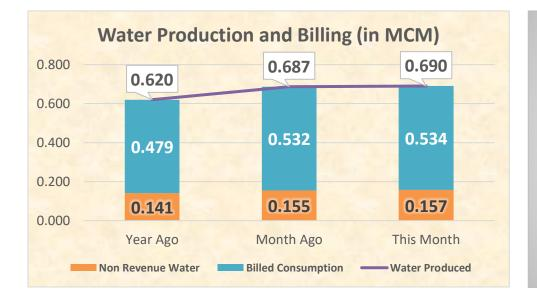
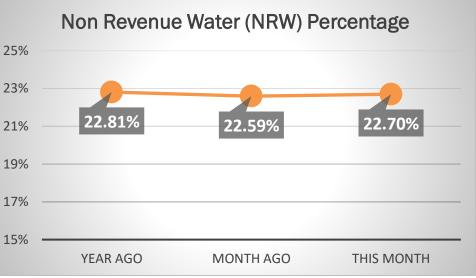
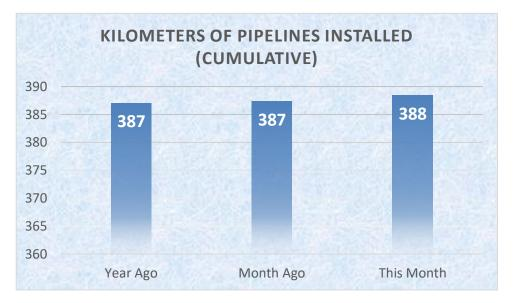
Digos Water District Water Statistics (August 2023)

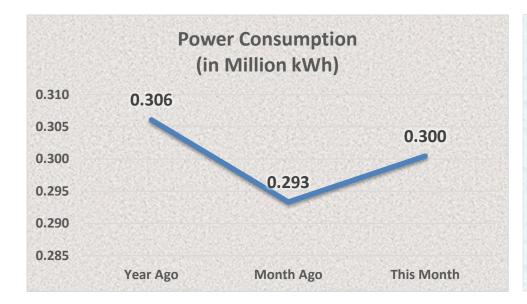




NEW CONNECTION AND ACTIVE CONNECTION 26,650 26,698 25,789 30,000 20,000 10,000 100 113 101 0 Year Ago **Month Ago This Month** New Connection Active Connection



Digos Water District Water Statistics (August 2023)



Microbiological Test Population actually served by utility 133,490 Required minimum number of samples 26 No. of samples examined 26 • Total Coliform **Met Standards** • Thermotolerant Coliform / E. coli **Met Standards** • Heterotrophic Place Count (HPC) **Met Standards** Disinfection Residual (Standards Range = 0.3ppm - 1.5ppm) • No. of days without a test conducted 0 out of 31 days • Average Chlorine Residual 0.49 ppm

